Race	Candidate GOP/Dem/Ind	GOP Vote	Dem Vote	Ind Vote	Total Vote	GOP %	Dem %	Ind %	Rem %	Plurality/Win	%of Marg	GOP Index
2000 Pres	BUSH+/Gore	622,332	399,276	0	1,072,216*	58.0	37.2	0.0	4.7	223,056 R	20.8	0.0
1996 Pres	DOLE*/Gore	583,245	387,659	92,639	1,074,299*	54.3	36.1	8.6	1.0	195,586 R	18.2	0.0
1992 Pres	BUSH*/Clinton	449,951	390,434	312,358	1,157,057*	38.9	33.7	27.0	0.4	59,517 r	5.2	0.0
1988 Pres	BUSH*/Dukakis	554,049	422,636	0	993,044*	55.8	42.6	0.0	1.7	131,413 R	13.2	0.0
1984 Pres	REAGAN*/Mondale	677,296	333,149	0	1,021,991*	66.3	32.6	0.0	1.1	344,147 R	33.7	0.0
1980 Pres 1976	REAGAN/Carter/Anderson	566,812	326,150	68,231	979,795*	57.9	33.3	7.0	1.9	240,662 R	24.6	0.0
Pres 1972	FORD/Carter	502,752	430,421	0	957,845*	52.5	44.9	0.0	2.6	72,331 R	7.6	0.0
Pres 1968	NIXON/McGovern	619,812	270,287	0	916,095*	67.7	29.5	0.0	2.8	349,525 R	38.2	0.0
Pres 1964	NIXON/Humphrey/Wallace	478,674	302,996	88,921	872,783*	54.8	34.7	10.2	0.3	175,678 R	20.1	0.0
Pres 1960	Goldwater/JOHNSON	386,579	464,028	0	857,901*	45.1	54.1	0.0	0.9	77,449 D	9.0	0.0
Pres 1956	NIXON/Kennedy	561,474	363,213	0	928,825*	60.5	39.1	0.0	0.5	198,261 R	21.4	0.0
Pres 1952	EISENHOWER/Stevenson	566,878	296,317	0	866,243*	65.4	34.2	0.0	0.4	270,561 R	31.2	0.0
Pres 1948	EISENHOWER/Stevenson	616,302	273,296	0	896,166*	68.8	30.5	0.0	0.7	343,006 R	38.3	0.0
Pres 1944	DEWEY*/Truman	423,039	351,902	0	788,819*	53.6	44.6	0.0	1.8	71,137 R	9.0	0.0
Pres 1940	DEWEY+/Roosevelt	442,096	287,458	0	733,776*	60.3	39.2	0.0	0.6	154,638 R	21.1	0.0
Pres 1936	WILLKIE/Roosevelt*	489,169	364,725	0	,	56.9	42.4	0.0	0.7	124,444 R	14.5	0.0
Pres 1932	Landon/ROOSEVELT*	397,727	464,520	0		46.0	53.7	0.0	0.4	66,793 D	7.7	0.0
1928		349,498	424,204	0	,,,,,,,,,,,,,,,,,,,,,,,,,,,,,,,,,,,,,,,	44.1	53.6	0.0	2.3	74,706 D	9.4	0.0
Pres 1924	ı	513,672	193,003	0	,	72.0	27.1	0.0	0.9	320,669 R	45.0	0.0
Pres 1920		·	156,320	98,465	662,456	61.5	23.6	14.9	0.0	251,351 R	37.9	0.0
Pres	HARDING/Cox+	369,268	185,464	0	570,243*	64.8	32.5	0.0	2.7	183,804 R	32.2	0.0

POLIDATA ® Demographic and Political Guides. All Rights Reserved. Copyright © 2003. www.polidata.us

 $^{1. \} Statewide \ Winner in \ UPPERCASE. \ Incumbency: {}^{\star} \ for \ incumbent, + for \ party \ holding \ seat.$

^{2.} BOLDING indicates unit won by REPUBLICANS. Plurality in UPPERCASE indicates unit won with a majority of the vote.

^{3.} Total column may include votes for minor party candidates. An asterisk (*) follows the Total column if it includes votes not listed (see Rem%).

^{4. %} of Marg(in) is Plurality as % of Total Vote. GOP Index (R-Dex) is the percentage (not percentage points) by which GOP% for County is above(+)/below(-) the State GOP%.

^{5.} Order of races is standardized and may not match ballot order. Selected races only, non-competitive lower-ticket races may be omitted.

^{6.} Each race is assigned a specific bar in the graphs. Top of the ticket is darkest bar and is at the left of each year cluster. Races not listed in the history table will result in blank bars.

Figure 1. TOTAL VOTES.

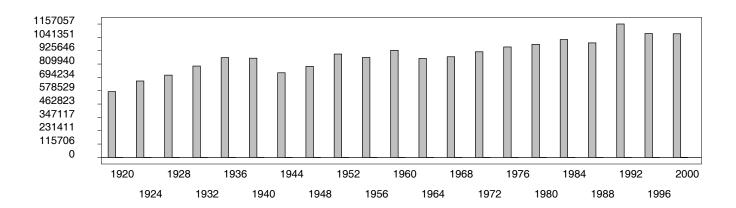


Figure 2. REPUBLICAN %. Refer to GOP-DEX for comparative value.

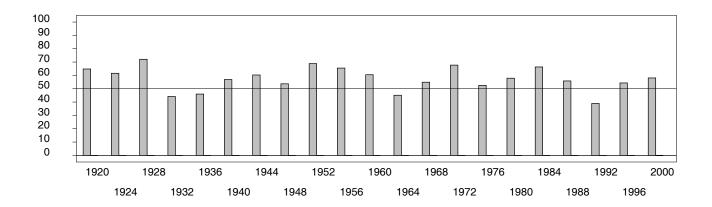
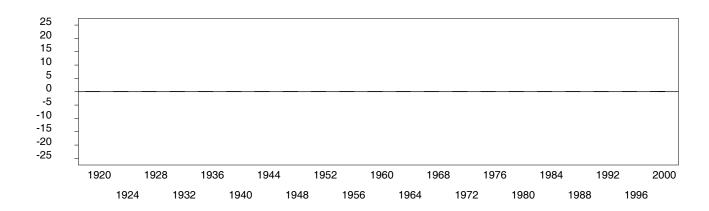


Figure 3. R-DEX: % by which County GOP% is above/below the State GOP%.



POLIDATA ® Demographic and Political Guides. All Rights Reserved. Copyright © 2003. www.polidata.us

- $\textbf{1. Statewide Winner in UPPERCASE. Incumbency: } \\ \textbf{* for incumbent, + for party holding seat.} \\$
- 2. BOLDING indicates unit won by REPUBLICANS. Plurality in UPPERCASE indicates unit won with a majority of the vote.
- 3. Total column may include votes for minor party candidates. An asterisk (*) follows the Total column if it includes votes not listed (see Rem%).
- 4. % of Marg(in) is Plurality as % of Total Vote. GOP Index (R-Dex) is the percentage (not percentage points) by which GOP% for County is above(+)/below(-) the State GOP%.
- 5. Order of races is standardized and may not match ballot order. Selected races only; non-competitive lower-ticket races may be omitted.
- 6. Each race is assigned a specific bar in the graphs. Top of the ticket is darkest bar and is at the left of each year cluster. Races not listed in the history table will result in blank bars. [20000VHB-psvhcy21-DD01]