Race	Candidate GOP/Dem/Ind	GOP Vote	Dem Vote	Ind Vote	Total Vote	GOP %	Dem %	Ind %	Rem %	Plurality/Win	%of Marg	GOP Index
2000 Pres	BUSH+/Gore	572,844	404,614	0	993,571*	57.7	40.7	0.0	1.6	168,230 R	16.9	0.0
1996 Pres	DOLE+/Clinton/Perot	439,838	394,022	52,222	893,857*	49.2	44.1	5.8	0.9	45,816 r	5.1	0.0
1992 Pres	BUSH*/Clinton/Perot	487,793	400,258	85,626	981,793*	49.7	40.8	8.7	8.0	87,535 r	8.9	0.0
1988 Pres	BUSH+/Dukakis	557,890	363,921	0	931,527*	59.9	39.1	0.0	1.0	193,969 R	20.8	0.0
1984 Pres 1980	REAGAN*/Mondale	582,377	352,192	0	941,104*	61.9	37.4	0.0	0.7	230,185 R	24.5	0.0
Pres 1976	REAGAN/Carter*/Anderson	441,089	429,281	12,036	892,620*	49.4	48.1	1.4	1.1	11,808 r	1.3	0.0
Pres 1972	Ford+/CARTER	366,846	381,309	0	769,361*	47.7	49.6	0.0	2.8	14,463 d	1.9	0.0
Pres 1968	NIXON/McGovern/+	505,125	126,782	0	645,963*	78.2	19.6	0.0	2.2	378,343 R	58.6	0.0
Pres 1964	Nixon+/Humphrey/WALLACE	88,516	150,644	415,349	654,509	13.5	23.0	63.5	0.0	264,705 O	40.4	0.0
Pres 1960	GOLDWATER/Johnson/+	356,528	52,618	0	409,146	87.1	12.9	0.0	0.0	303,910 R	74.3	0.0
Pres 1956	Nixon/Kennedy+/BYRD	73,561	108,362	116,248	298,171	24.7	36.3	39.0	0.0	7,886 o	2.7	0.0
Pres 1952	Eisenhower/STEVENSON*	60,685	144,453	42,966	248,104	24.5	58.2	17.3	0.0	83,768 D	33.8	0.0
Pres 1948	Eisenhower/STEVENSON	112,966	172,566	0	285,532	39.6	60.4	0.0	0.0	59,600 D	20.9	0.0
Pres 1944	Dewey/Truman+/THURMON		19,384	167,538	192,190*	2.6	10.1	87.2	0.1	148,154 O		0.0
Pres 1940		11,613		0	180,234	6.4	93.6	0.0	0.0	157,008 D		0.0
1936		7,364	168,267	0	175,824*	4.2	95.7	0.0	0.1	160,903 D		0.0
Pres 1932		4,467	157,333	0	162,142*	2.8	97.0	0.0	0.2	152,866 D		0.0
1928		5,180	140,168	0	146,034*	3.6	96.0	0.0	0.5	134,988 D		0.0
1924		27,030	124,538	0	151,568	17.8	82.2	0.0	0.0	97,508 D		0.0
Pres 1920		8,494	100,474	0	112,442*	7.6	89.4	0.0	3.1	91,980 D		0.0
Pres	Harding/COX+	11,576	69,136	0	82,351*	14.1	84.0	0.0	2.0	57,560 D	69.9	0.0

POLIDATA ® Demographic and Political Guides. All Rights Reserved. Copyright © 2003. www.polidata.us

^{1.} Statewide Winner in UPPERCASE. Incumbency: * for incumbent, + for party holding seat.

^{2.} BOLDING indicates unit won by REPUBLICANS. Plurality in UPPERCASE indicates unit won with a majority of the vote.

^{3.} Total column may include votes for minor party candidates. An asterisk (*) follows the Total column if it includes votes not listed (see Rem%).

^{4. %} of Marg(in) is Plurality as % of Total Vote. GOP Index (R-Dex) is the percentage (not percentage points) by which GOP% for County is above(+)/below(-) the State GOP%.

^{5.} Order of races is standardized and may not match ballot order. Selected races only, non-competitive lower-ticket races may be omitted.

^{6.} Each race is assigned a specific bar in the graphs. Top of the ticket is darkest bar and is at the left of each year cluster. Races not listed in the history table will result in blank bars.

Figure 1. TOTAL VOTES.

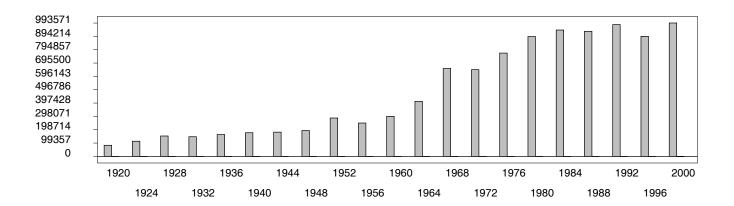


Figure 2. REPUBLICAN %. Refer to GOP-DEX for comparative value.

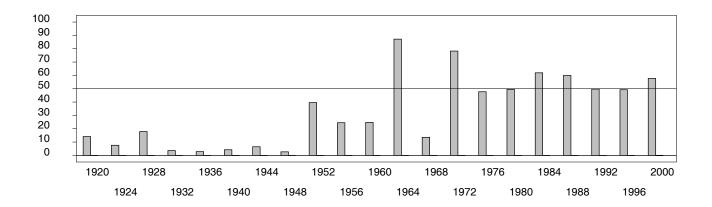
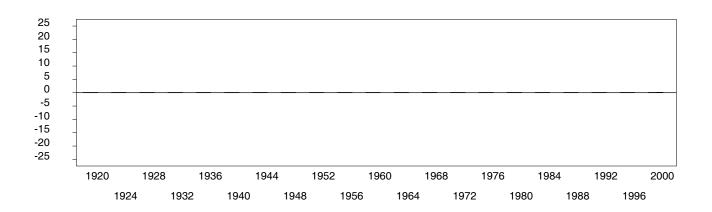


Figure 3. R-DEX: % by which County GOP% is above/below the State GOP%.



POLIDATA ® Demographic and Political Guides. All Rights Reserved. Copyright © 2003. www.polidata.us

- $\textbf{1. Statewide Winner in UPPERCASE. Incumbency: } \\ \textbf{* for incumbent, + for party holding seat.} \\$
- 2. BOLDING indicates unit won by REPUBLICANS. Plurality in UPPERCASE indicates unit won with a majority of the vote.
- 3. Total column may include votes for minor party candidates. An asterisk (*) follows the Total column if it includes votes not listed (see Rem%).
- 4. % of Marg(in) is Plurality as % of Total Vote. GOP Index (R-Dex) is the percentage (not percentage points) by which GOP% for County is above(+)/below(-) the State GOP%.
- 5. Order of races is standardized and may not match ballot order. Selected races only; non-competitive lower-ticket races may be omitted.
- 6. Each race is assigned a specific bar in the graphs. Top of the ticket is darkest bar and is at the left of each year cluster. Races not listed in the history table will result in blank bars. [28000VHB-psvhcy21-DD17]