NORTH DAKOTA (STATE TOTALS) Page 000.B.2

Election History for NORTH DAKOTA Counties and Media Markets, 2003-2004 Edition

Race	Candidate GOP/Dem/Ind	GOP Vote	Dem Vote	Ind Vote	Total Vote	GOP %	Dem %	Ind %	Rem %	Plurality/Win	%of Marg	GOP Index
2000 Pres	BUSH+/Gore	174,852	95,284	0	288,256*	60.7	33.1	0.0	6.3	79,568 R	27.6	0.0
1996 Pres	DOLE+/Clinton/Perot	125,050	106,905	32,515	266,411*	46.9	40.1	12.2	0.7	18,145 r	6.8	0.0
1992 Pres	BUSH*/Clinton/Perot	136,244	99,168	71,084	308,133*	44.2	32.2	23.1	0.5	37,076 r	12.0	0.0
1988 Pres	BUSH/Dukakis	166,559	127,739	0	297,261*	56 .0	43.0	0.0	1.0	38,820 R	13.1	0.0
1984 Pres	REAGAN*/Mondale	200,336	104,429	0	308,971*	64.8	33.8	0.0	1.4	95,907 R	31.0	0.0
1980 Pres	REAGAN+/Carter	193,695	79,189	23,640	301,545*	64.2	26.3	7.8	1.7	114,506 R	38.0	0.0
1976 Pres	FORD+/Carter	153,470	136,078	0	297,188*	51.6	45.8	0.0	2.6	17,392 R	5.9	0.0
1972 Pres	NIXON*/McGovern	174,109	100,384	0	280,514*	62.1	35.8	0.0	2.2	73,725 R	26.3	0.0
1968 Pres	NIXON/Humphrey+/Wallace	138,669	94,769	14,244	247,882*	55.9	38.2	5.8	0.0	43,900 R	17.7	0.0
1964 Pres	Goldwater+/JOHNSON	108,207	149,784	0	258,389*	41.9	58.0	0.0	0.2	41,577 D	16.1	0.0
1960 Pres	NIXON+/Kennedy	154,310	123,963	0	278,431*	55.4	44.5	0.0	0.0	30,347 R	10.9	0.0
1956 Pres	EISENHOWER*/Stevenson	156,766	96,742	0	253,991*	61.7	38.1	0.0	0.2	60,024 R	23.6	0.0
1952 Pres	EISENHOWER+/Stevenson	191,712	76,694	0	270,127*	71.0	28.4	0.0	0.6	115,018 R	42.6	0.0
1948 Pres	DEWEY*/Truman	115,139	95,812	0	220,716*	52.2	43.4	0.0	4.4	19,327 R	8.8	0.0
1944 Pres	DEWEY+/Roosevelt	118,535	100,144	0	220,182*	53.8	45.5	0.0	0.7	18,391 R	8.4	0.0
1940		154,590	124,036	0	280,775*	55.1	44.2	0.0	0.8	30,554 R	10.9	0.0
1936			163,148	37,817	273,716	26.6	59.6	13.8	0.0	90,397 D	33.0	0.0
1932 Pres		71,772	178,350	0	256,290*	28.0	69.6	0.0	2.4	106,578 D	41.6	0.0
1928		131,419	106,648	0	239,845*	54.8	44.5	0.0	0.7	24,771 R	10.3	0.0
1924			13,858	89,922	198,711	47.8	7.0	45.3	0.0	5,009 r	2.5	0.0
1920)		·	,	·					·		
Pres	HARDING/Cox+	160,082	37,422	0	205,786*	77.8	18.2	0.0	4.0	122,660 R	59.6	0.0

POLIDATA ® Demographic and Political Guides. All Rights Reserved. Copyright © 2003. www.polidata.us

1. Statewide Winner in UPPERCASE. Incumbency: * for incumbent, + for party holding seat.

2. BOLDING indicates unit won by REPUBLICANS. Plurality in UPPERCASE indicates unit won with a majority of the vote.

3. Total column may include votes for minor party candidates. An asterisk (*) follows the Total column if it includes votes not listed (see Rem%).

4. % of Marg(in) is Plurality as % of Total Vote. GOP Index (R-Dex) is the percentage (not percentage points) by which GOP% for County is above(+)/below(-) the State GOP%.

5. Order of races is standardized and may not match ballot order. Selected races only; non-competitive lower-ticket races may be omitted.

6. Each race is assigned a specific bar in the graphs. Top of the ticket is darkest bar and is at the left of each year cluster. Races not listed in the history table will result in blank bars.



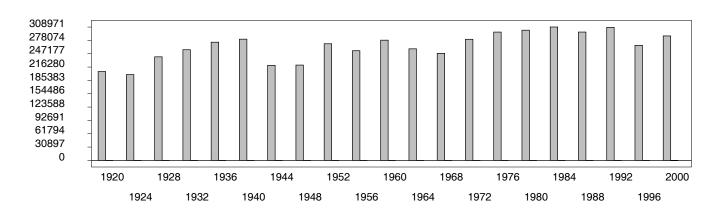
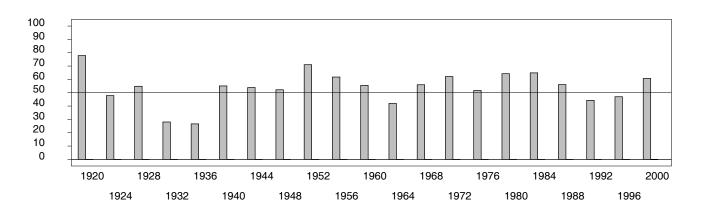


Figure 2. REPUBLICAN %. Refer to GOP-DEX for comparative value.



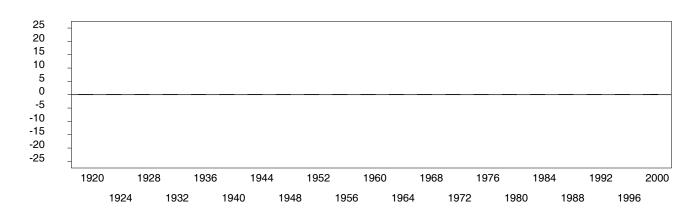


Figure 3. R-DEX: % by which County GOP% is above/below the State GOP%.

POLIDATA ® Demographic and Political Guides. All Rights Reserved. Copyright © 2003. www.polidata.us

1. Statewide Winner in UPPERCASE. Incumbency: * for incumbent, + for party holding seat.

2. BOLDING indicates unit won by REPUBLICANS. Plurality in UPPERCASE indicates unit won with a majority of the vote.

3. Total column may include votes for minor party candidates. An asterisk (*) follows the Total column if it includes votes not listed (see Rem%).

4. % of Marg(in) is Plurality as % of Total Vote. GOP Index (R-Dex) is the percentage (not percentage points) by which GOP% for County is above(+)/below(-) the State GOP%.

5. Order of races is standardized and may not match ballot order. Selected races only; non-competitive lower-ticket races may be omitted.

6. Each race is assigned a specific bar in the graphs. Top of the ticket is darkest bar and is at the left of each year cluster. Races not listed in the history table will result in blank bars. [38000VHB-psvhcy21-DD11]